BFZ100-T | FRACTALZ GENERAL INFORMATION

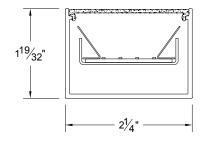


bartco visions BROUGHT TO LIGHT™

Type: _

SECTION

Project: _

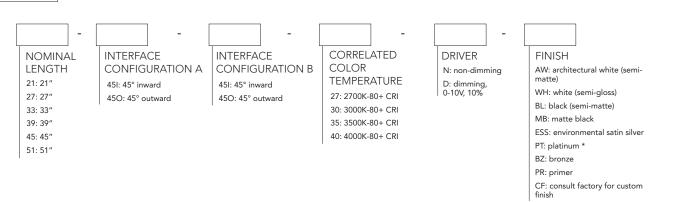


PERFORMANCE

NOMINAL LENGTH	LUMENS/ft.	WATTS/ft.	LUMINAIRE LUMENS	EFFICACY (LPW)
4'	480	4.9	2045	97

*Note: All data reflects fixtures with 3500K LEDs

BFZ100-T -



_____.

FEATURES

The BFZ100-T is part of the dynamic Fractalz series linear LED luminaires. The Through-Space fixture projects from walls, ceilings or the BFZ100-R recessed fixture and spans interior volumes with striking directional changes along the way.

SPECIFICATIONS

Fixture constructed of an extruded aluminum housing flat, frosted acrylic lens and heavy gauge, steel mounting brackets

Fixtures project into interior space from wall or ceiling surfaces

Up to three fixtures of any length can be joined in a run

Fixture ends mount to accessory flush mount wall plates or the Fractalz Recessed fixture

Flush mount wall plates mate to 4" square or octagonal junction boxes (supplied by others)

Available in nominal 21"-51" lengths

Fixtures wired with 10' low voltage leads

Included standard remote 120-277V driver offered with 0-10V dimming or non-dim

Standard output is 480 lumens per foot

LEDs available in 2700K, 3000K, 3500K, and 4000K, within a 3 step MacAdam ellipse, all with 80+ CRI typical

LED life rated at 50,000 hours

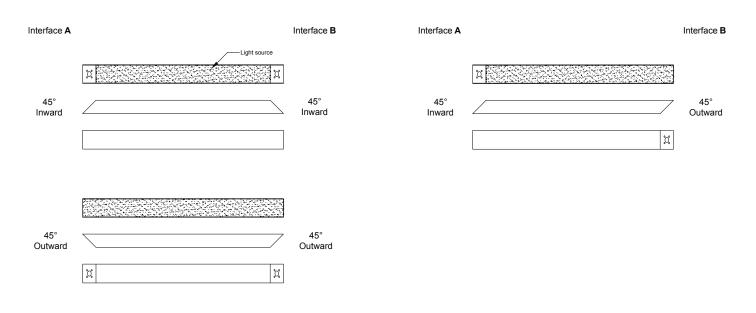
Limited five year warranty



INTERFACE CONFIGURATIONS Note:

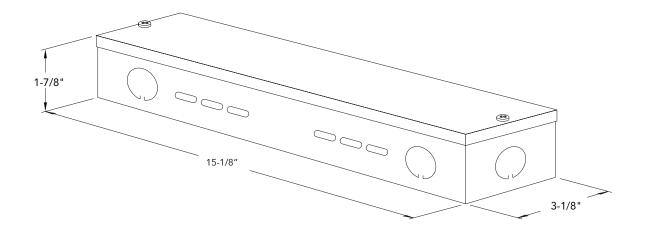
Interface Key

451: 45° Inward – Fixture end mates to a Fractalz BFZ100-R recessed fixture, wall/ceiling junction box or mounting plate at a 45° angle **450: 45° Outward** – Fixture end mates to a Fractalz BFZ100-R recessed fixture, wall/ceiling junction box or mounting plate at a 45° angle



DRIVER NOTE: Customer must provide the desired layout of up to three Through-Space fixtures in order for the factory to supply properly matched drivers.

Fractalz Through-Space fixtures are provided with a remote constant voltage driver and surface mount enclosure.

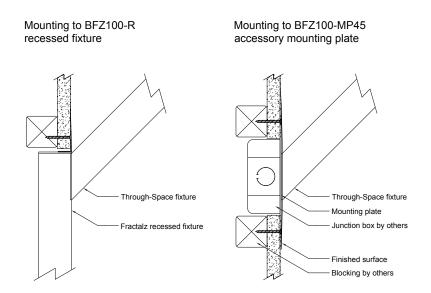


BFZ100-T | FRACTALZ GENERAL INFORMATION

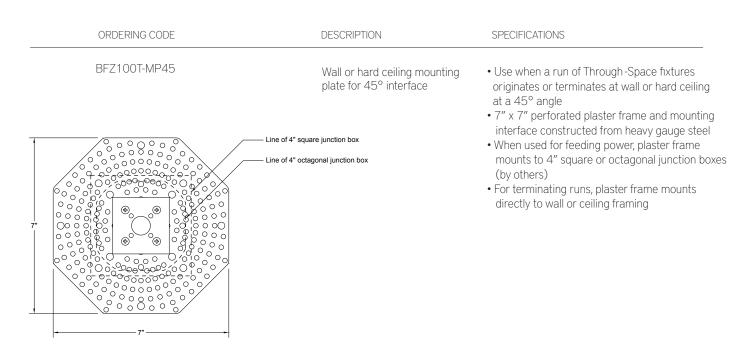


Fractalz - 2-1/4" wide recessed flush mount LED luminaire

MOUNTING Note: BFZ100-R recessed fixtures and junction boxes must be securely mounted to wall or ceiling framing to support cantilevered Through-Space fixtures



ACCESSORIES | Note:: Accessories ordered separately. Unless a run of Through-Space fixtures mounts to BFZ100-R recessed fixtures, the accessories below must be ordered.

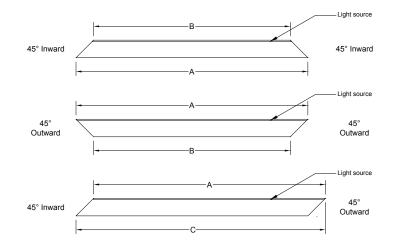


BFZ100-T | FRACTALZ GENERAL INFORMATION



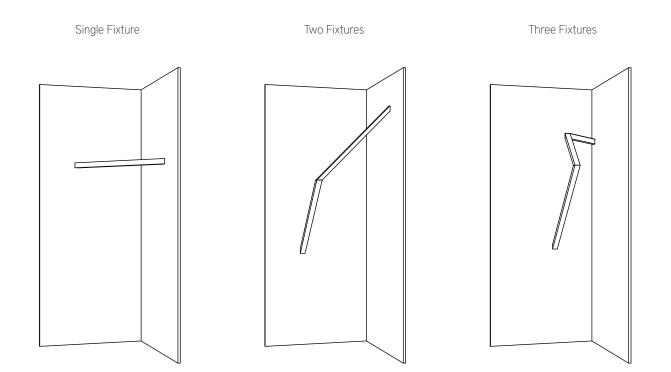
LENGTH DIMENSIONS

FIXTURE ORDERING CODE	LENGTH A	LENGTH B	LENGTH C
21	21″	17-13/16″	22-19/32″
27	27″	23-13/16″	28-19/32″
33	33″	29-13/16″	34-19/32″
39	39″	35-13/16″	40-19/32″
45	45″	41-13/16″	46-19/32″
51	51″	47-13/16″	52-19/32″



LAYOUT EXAMPLES

Up to three Fractalz Through-Space fixtures of any length can be joined in four orientations. Below are a few of the many combinations of fixtures possible.



IMPORTANT: Provide finished layout to Bartco Lighting for verification and quoting.