

## MiT5

type:

## **LINEAR T5 FLUORESCENT**

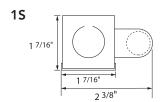
low profile T5 fluorescent fixture

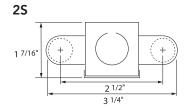
SPECIFICATIONS |

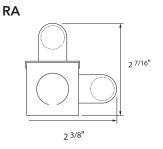
- Fully assembled housing is formed and welded, 20 ga. steel, chemically treated to resist corrosion and enhance paint adhesion
- Standard finish is high reflectance white powder coat, matte black, or glossy black applied post production
- Knock-outs accept standard electrical fittings (by others)
- Rotational locking lamp holders
- Available for one or two T5 14W, 21W, 28W, 35W and high output 24W, 39W, 54W, 80W linear fluorescent lamps
- Standard 120V or 277V, 50-60Hz electronic high power factor ballast is pre-wired to the lamp holders
- Dimming and emergency battery back up options available (consult factory for availability and system compatibility)
- UL and ULC listed for dry and damp locations
- **●** IBEW
- Made in the U.S.A.

NOTE: Includes program rapid start ballast.

1T 27/16" 27/16"







nodel no.	lamp position	wattage - lamp	voltage	wiring method	options	overall length
MiT5	-1T	14 - 14w T5	/UNV-120-277V	/RS	Dimming - (consult factory)	22-1/2"
	-1S	21 - 21w T5	/347		/EB - emergency ballast	34-5/16" 46-1/16" 57-15/16" 22-1/2" 34-5/16" 46-1/16" 57-15/16"
	-2S	28 - 28w T5			(consult factory)	
	-RA	35 - 35w T5			/DL - damp location	
		24 - 24w T5 HO			/CU - custom finish	
		39 - 39w T5 HO			(consult factory)	
		54 - 54w T5 HO				
		80 - 80w T5 HO				



R4

MiT5   ACCESSOR	RIES			type:	
LENSES   Two-piece s	ystem comprised of po	olycarbonate channel and striated s	nap-on cover		
	M5LNP	Clear fine prismatic acrylic le	ns with mounting clips (sold by the foot)	_ft.	
9 9	M5LNCF	Frosted acrylic lens with mounting clips (sold by the foot)			
TUBE GUARD					
	TG	Tube Guard (sold by the foot)	_ft.		
CABLE KIT					
	BAC-4N-W	Aircraft suspension kit, 4', wh	iite		
	BAC-4P-W	Aircraft suspension kit w/ pov	wer feed, 4', white		
REFLECTORS   20 ga.	. steel construction, wh	ite powder coat finish (consult factory t	for optional reflector materials and finishes)		
R1	SYMMETRICAL MiT5-1T-R1-14/24 MiT5-1T-R1-21/39 MiT5-1T-R1-28/54	for fixture models MiT5-1T14 MiT5-1T21 MiT5-1T28	MiT5-1T24 MiT5-1T39 MiT5-1T54	•	
KI	MiT5-1T-R1-35/80	MiT5-1T35	MiT5-1T80		
R2	ASYMMETRICAL MiT5-1T-R2-14/24 MiT5-1T-R2-21/39 MiT5-1T-R2-28/54 MiT5-1T-R2-35/80	MiT5-1T14 MiT5-1T21 MiT5-1T28 MiT5-1T35	MiT5-1T24 MiT5-1T39 MiT5-1T54 MiT5-1T80		
	INSIDE ASYMMETRIC				
R3	MiT5-1T-R3-14/24 MiT5-1T-R3-21/39 MiT5-1T-R3-28/54 MiT5-1T-R3-35/80	MiT5-1T14 MiT5-1T21 MiT5-1T28 MiT5-1T35	MiT5-1T24 MiT5-1T39 MiT5-1T54 MiT5-1T80		
	ELLIPTICAL MiT5-1T-RE-14/24 MiT5-1T-RE-21/39 MiT5-1T-RE-28/54 MiT5-1T-RE-35/80	MiT5-1T14 MiT5-1T21 MiT5-1T28 MiT5-1T35	MiT5-1T24 MiT5-1T39 MiT5-1T54 MiT5-1T80		
RE	MiT5-1S-R4-14/24 MiT5-1S-R4-21/39 MiT5-1S-R4-28/54 MiT5-1S-R4-35/80	MiT5-1S14 MiT5-1S21 MiT5-1S28 MiT5-1S35	MiT5-1S24 MiT5-1S39 MiT5-1S54 MiT5-1S80		

MiT5-2S14

MiT5-2S21

MiT5-2S28

MiT5-2S35

MiT5-2S24

MiT5-2S39

MiT5-2S54 MiT5-2S80



MiT5-2S-R5-14/24

MiT5-2S-R5-21/39

MiT5-2S-R5-28/54 MiT5-2S-R5-35/80